



INSTRUCTIONS: In the empty pot, draw the next flower in the pattern. Then, write the flower's name using the key.

KEY						
	RED	PINK	ORANGE	YELLOW	WHITE	PURPLE
	TULIP	TULIP	TULIP	DAFFODIL	DAFFODIL	CROCUS



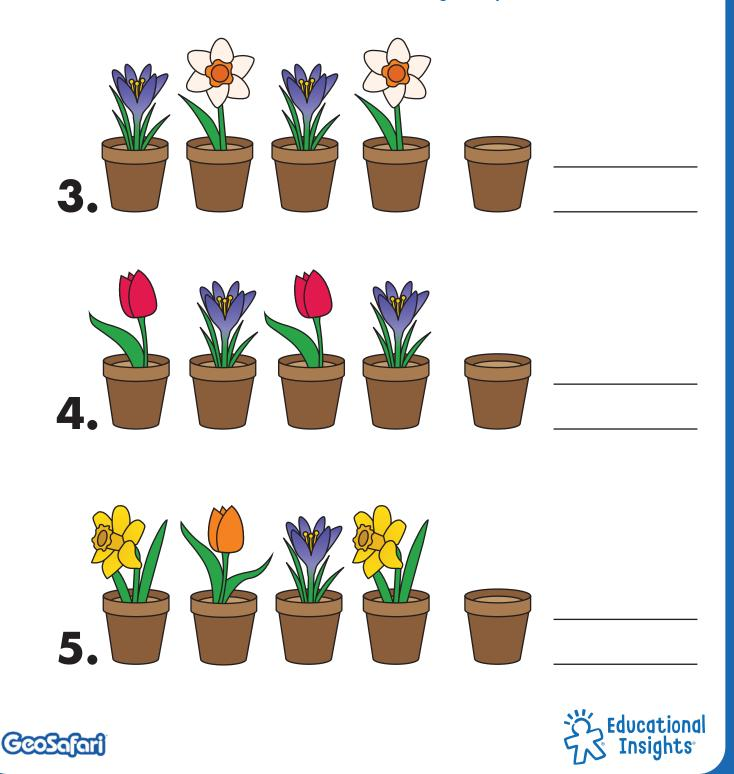








INSTRUCTIONS: In the empty pot, draw the next flower in the pattern. Then, write the flower's name using the key.





INSTRUCTIONS: Using the step-by-step instructions, trace the dotted line to learn how to draw a spring flower. Then, try drawing it by yourself!

